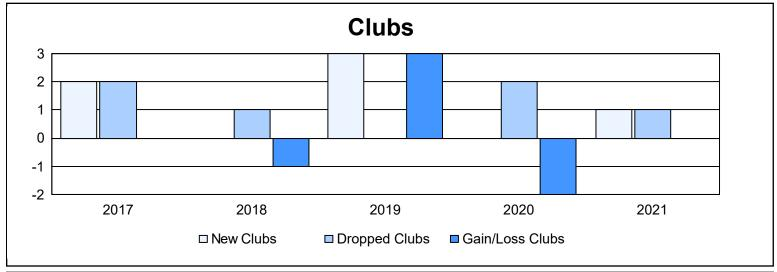
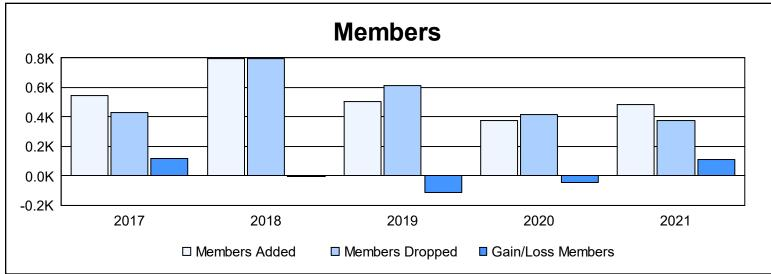
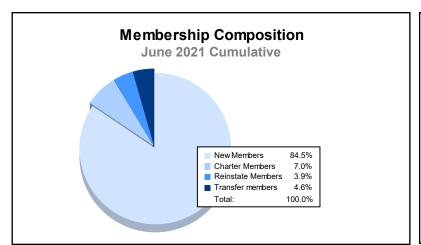
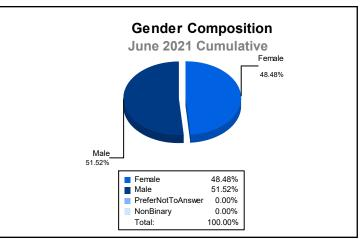
District 300A3 As of June 2021 Cumulative

Year	New Clubs	Dropped Clubs	Gain/ Loss Clubs	New Members	Charter Members	Reinstate Members	Transfer Members	Total Member Added	Total Members Dropped	Gain/ Loss Members
2016-2017	2	2	0	426	63	45	14	548	427	121
2017-2018	0	1	-1	705	9	54	26	794	796	-2
2018-2019	3	0	3	342	102	37	22	503	614	-111
2019-2020	0	2	-2	339	4	14	16	373	416	-43
2020-2021	1	1	0	408	34	19	22	483	373	110
Average	1	1	0	444	42	34	20	540	525	15









MBR0065 Page 2 of 2 5/10/2022 2:53:50AM